



UP BAGUIO

January - March 2024

Limitations of the report: We rely heavily on each CU's social media and website for this report. If there are initiatives that are not posted but would like to be included in the report, please get in touch with us at padayon@up.edu.ph.

HIGHLIGHTS



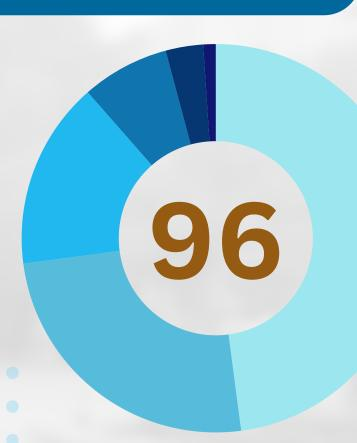
- For the first quarter of 2024, **University of the Philippines Baguio** initiated **96 public service activities.**
- UP Baguio's public service initiatives were diverse, with 48% dedicated to information dissemination, 25% focused on university service, and 16% benefiting external stakeholders through direct services.
- UP Baguio has notably increased engagement with public service initiatives throughout February (with 41) and March (with 43), indicating a three-fold increase from January.

HIGHLIGHTS



- UP Baguio's alumni associations and organizations, including UP Vanguard Inc. Baguio-Northern Luzon Chapter, Beta Gamma Phi, and Sigma Delta Pi (ΣΔΠ) Sorority Alumnae Association, Sigma Kappa Pi (ΣΚΠ) Fraternity Alumni provided school supplies and equipment for the UP Baguio Day Care Center, offered student scholarships, and distributed food supplies through a community pantry.
- The University of the Philippines Baguio have made significant contributions to three Sustainable Development Goals (SDGs), such as Quality Education (SDG 4), Partnership for the Goals (SDG 17), and Reduced Inequalities (SDG 10), with 77, 39, and 19 initiatives, respectively.

UP BAGUIO PUBLIC SERVICE PROJECTS FROM JANUARY - MARCH 2024

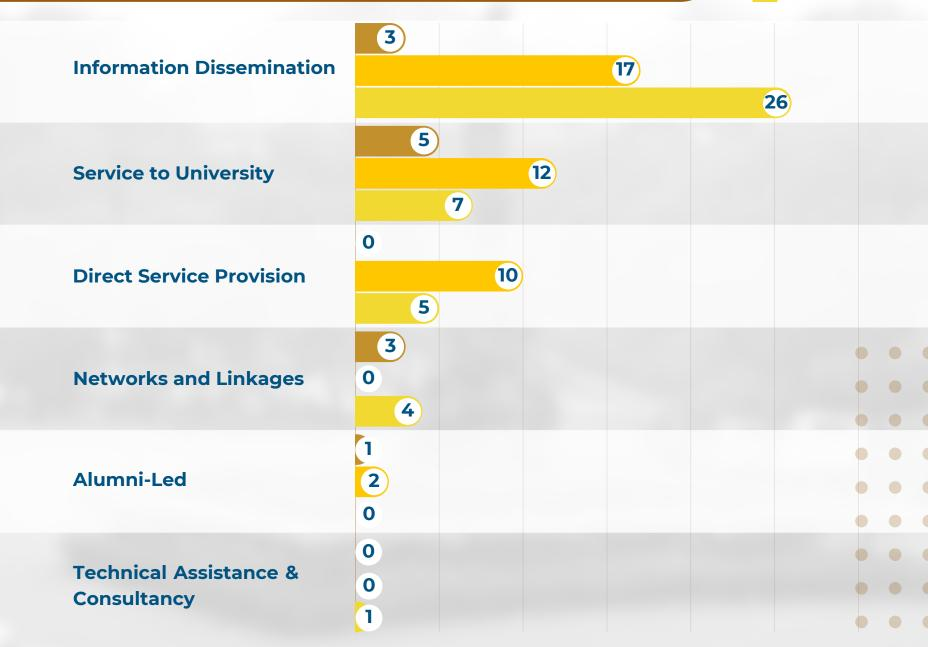


Types and Number of Public Service Projects

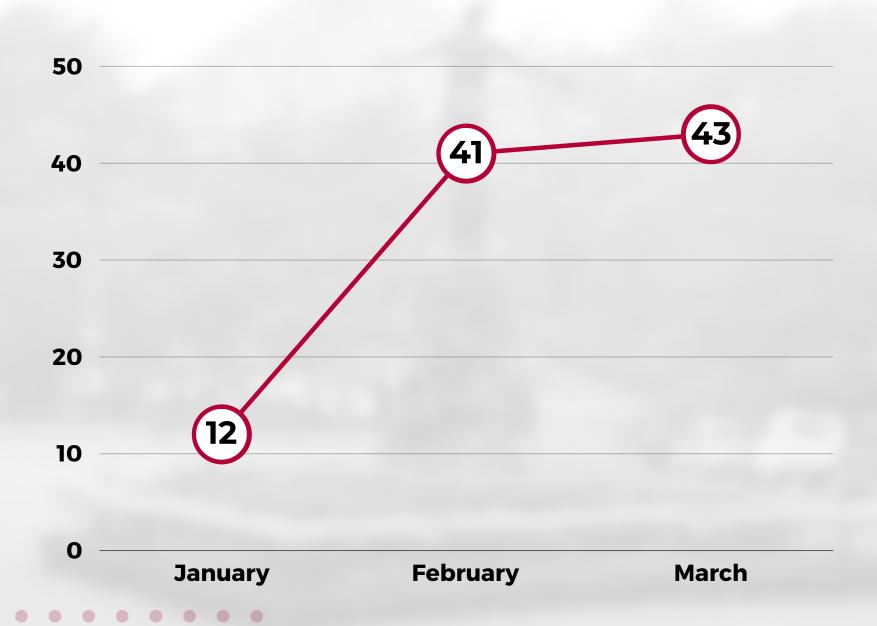
- **46** Information Dissemination
- **24** Service to University
- **15** Direct Service Provision
- 7 Networks and Linkages
- 3 Alumni-Led
- Technical Assistance & Consultancy
- 96 TOTAL # OF PS PROJECTS

COMPARISON OF UP BAGUIO PUBLIC SERVICE PROJECTS: JANUARY - MARCH 2024





NUMBER OF UP BAGUIO'S PUBLIC SERVICE PROJECTS PER MONTH



THE TOP 3 SUSTAINABLE DEVELOPMENT GOALS PRESENT IN THE PS INITIATIVES OF UP BAGUIO FROM JANUARY - MARCH 2024



TOTAL NUMBER OF SDGS PRESENT IN THE PS INITIATIVES OF UP BAGUIO FROM JANUARY - MARCH 2024

#	SUSTAINABLE DEV'T GOAL	JAN	FEB	MAR	TOTAL
1	NO POVERTY	0	1	0	1
2	ZERO HUNGER	1	1	2	4
3	GOOD HEALTH AND WELL-BEING	3	1	4	8
4	QUALITY EDUCATION	9	36	32	77
5	GENDER EQUALITY	2	0	8	10
6	CLEAN WATER AND SANITATION	0	0	0	0
7	AFFORDABLE AND CLEAN ENERGY	0	0	0	0
8	DECENT WORK AND ECONOMIC GROWTH	0	5	1	6

#	SUSTAINABLE DEV'T GOAL	JAN	FEB	MAR	TOTAL
9	INDUSTRIES, INNOVATION AND INFRASTRUCTURE	0	2	2	4
10	REDUCED INEQUALITIES	0	12	7	19
11	SUSTAINABLE CITIES AND COMMUNITIES	1	2	4	7
12	RESPONSIBLE CONSUMPTION AND PRODUCTION	0	1	0	1
13	CLIMATE ACTION	2	4	6	12
14	LIFE BELOW WATER	3	0	2	5
15	LIFE ON LAND	3	4	4	11
16	PEACE, JUSTICE AND STRONG INSTITUTIONS	0	1	0	1
17	PARTNERSHIPS FOR THE GOALS	4	18	17	39